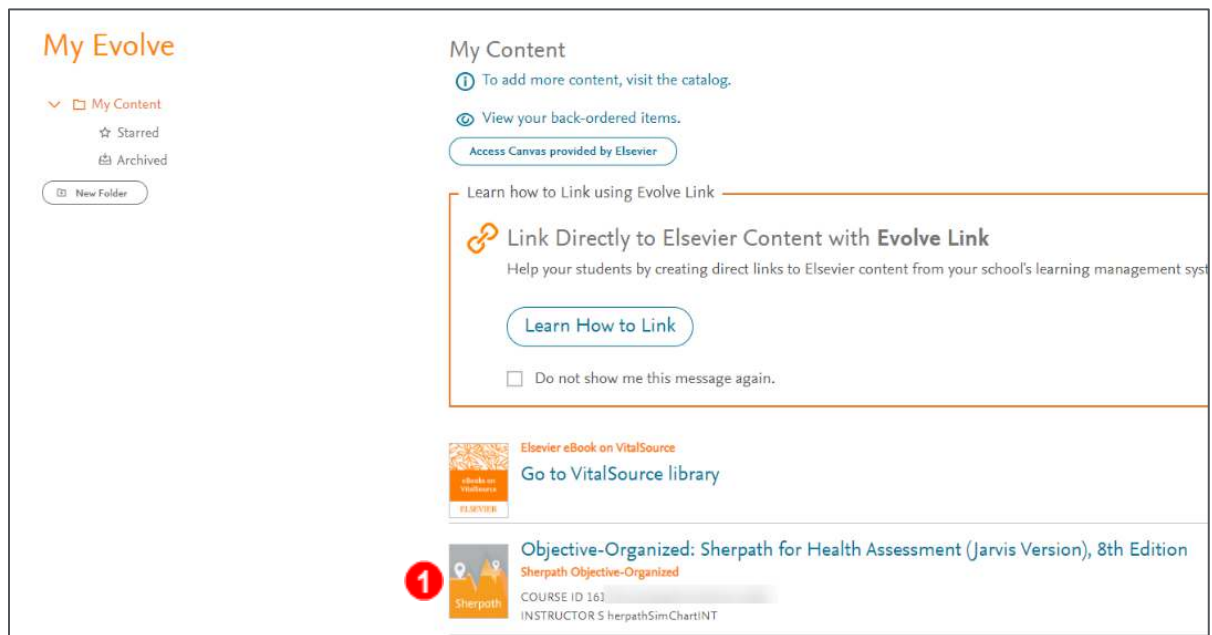
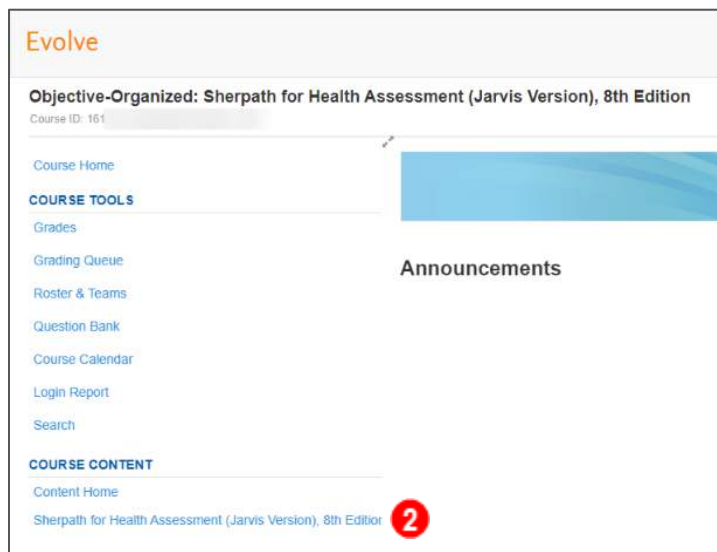


Course-Based SimChart®: Viewing Student SimChart Empty Electronic Health Record (EHR) Performance and Giving Feedback in Sherpath®


1. First, enter your Sherpath course. Your institution may have it hosted on their LMS instead of the Evolve LMS.

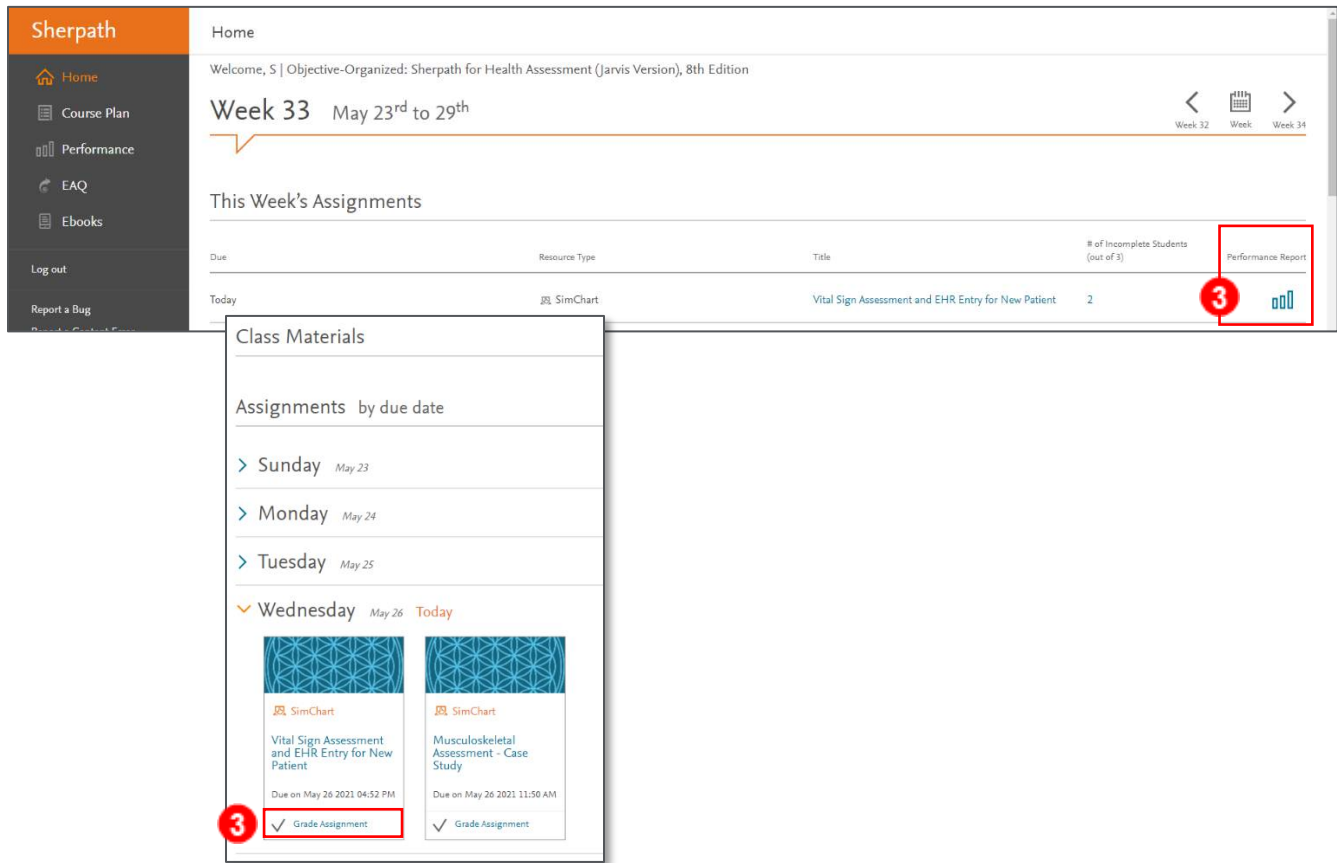


2. Then click the **Sherpath** link on the left in **Course Content** to enter Sherpath.



Course-Based SimChart®: Viewing Student SimChart Empty Electronic Health Record (EHR) Performance and Giving Feedback in Sherpath®

3. In Course-Based SimChart in Sherpath, can access SimChart assignment performance by clicking on the **Performance Icon**  at the far-right of any assignment title on the Home page. You can also access it by scrolling down in the same week to the relevant assignment tile in the **Class Materials** section and clicking the **Grade Assignment** link at the bottom of the tile.




Sherpath Home

Welcome, S | Objective-Organized: Sherpath for Health Assessment (Jarvis Version), 8th Edition

Week 33 May 23rd to 29th



This Week's Assignments



Due	Resource Type	Title	# of Incomplete Students (out of 3)	Performance Report
Today	SimChart	Vital Sign Assessment and EHR Entry for New Patient	2	3 

Class Materials

Assignments by due date

- > Sunday May 23
- > Monday May 24
- > Tuesday May 25
- > **Wednesday May 26 Today**

**SimChart**
Vital Sign Assessment and EHR Entry for New Patient
Due on May 26 2021 04:52 PM
3  **Grade Assignment**

**SimChart**
Musculoskeletal Assessment - Case Study
Due on May 26 2021 11:50 AM
 **Grade Assignment**

Course-Based SimChart®: Viewing Student SimChart Empty Electronic Health Record (EHR) Performance and Giving Feedback in Sherpath®

4. From either place, you will proceed to the **Student grading progress** page where you can see details about the assignment in the upper area including **Start Date**, **Due Date**, **Grading type**, and number of **Students Submitted**.

In the list of students in the lower area, from left to right you can the **Assignment Status**, if/when **Started** and their **Time Spent**, whether you've provided **Feedback**, and the **Grade** status.

Vital Sign Assessment and EHR Entry for New Patient

Student grading progress

Start Date 05-19-2021 05:00 pm	Grading Pass / Fail
Due Date 05-26-2021 04:52 pm	Students Submitted 1 / 3

4

4

Name	Assignment Status	Started	Time Spent ⓘ	Feedback Provided	Grade
S herpathSimChartSTU	Completed	05-20-2021 11:37 pm	59 min	None	Pass

3 Students

- a. Above the student list from left to right, you can also search for a student directly in the **Search name** field, and filter the **Assignment Status** to show **All Statuses**, **Completed**, **In Progress**, **Not Started**, or **Past Due** assignments if desired.

a

Search name

All Statuses

- All Statuses
- Completed
- In Progress
- Not Started
- Past Due

a

Name	Assignment Status	Started	Time Spent ⓘ	Feedback Provided	Grade
S herpathSimChartSTU	Completed	05-20-2021 11:37 pm	59 min	None	Pass

Course-Based SimChart®: Viewing Student SimChart Empty Electronic Health Record (EHR) Performance and Giving Feedback in Sherpath®

5. Once a student has completed an assignment, it will show the Pass/Fail grade at the right (if you set the EHR to be graded).
6. The student **Name** at the left will become clickable, and you can select it to drill down for more information about that student's assignment.

The specific tiles and tabs available will vary based on assignment type and scoring method chosen. In **EHR assignments**, starting at the top and moving left-to-right, you see the (a) **assignment name** and the **View EHR Charts** button (which takes you directly into the student's EHR), below that the (b) **student** and **status**, below that the (c) cards showing the **Grade** (based on Pass/Fail or Not Graded), **date of assignment submission**, **Total Time Spent**, and **Charts Completed**, and below that the (d) **Chart Activity** tab, showing the **Chart Comments** section.

The screenshot displays the Sherpath interface for viewing a student's assignment. At the top, a table lists assignments with columns for Name, Assignment Status, Started, Time Spent, Feedback Provided, and Grade. A red circle labeled '6' highlights the student name 'S herpathSimChartSTU', and a red circle labeled '5' highlights the grade 'Pass'. Below the table, a red arrow points from the student name to a detailed view. This view shows the assignment title 'Vital Sign Assessment and EHR Entry for New Patient' with a 'View EHR Charts' button. Below the title, the student name and status are shown. A row of four cards displays the Grade (Pass), Assignment Submitted date (05-21-2021 12:37 am), Total Time Spent (59 min), and Charts Completed (2 charts). Below these cards, a section titled 'Chart Activity' contains a 'Chart Comments' section with expandable items for 'Vital Signs - Vital Signs' and 'Clinical Setup', and an 'Overall Comments' section with a text input field. Red circles labeled 'a', 'b', 'c', and 'd' highlight these specific sections.

Name	Assignment Status	Started	Time Spent	Feedback Provided	Grade
S herpathSimChartSTU	Completed	05-20-2021 11:37 pm	59 min	None	Pass

< Back to Assignment Detail

3 Students

Vital Sign Assessment and EHR Entry for New Patient [View EHR Charts](#)

S herpathSimChartSTU Completed

Grade
Pass

Assignment Submitted
05-21-2021 12:37 am

Total Time Spent
59 min

Charts Completed
2 charts

Any EHR chart that the student has completed is listed here. You can leave comments on either individual charts, or make overall comments. Please note that a student can view any feedback you provide as soon as you save.

Chart Activity

Chart Comments

✓ Vital Signs - Vital Signs

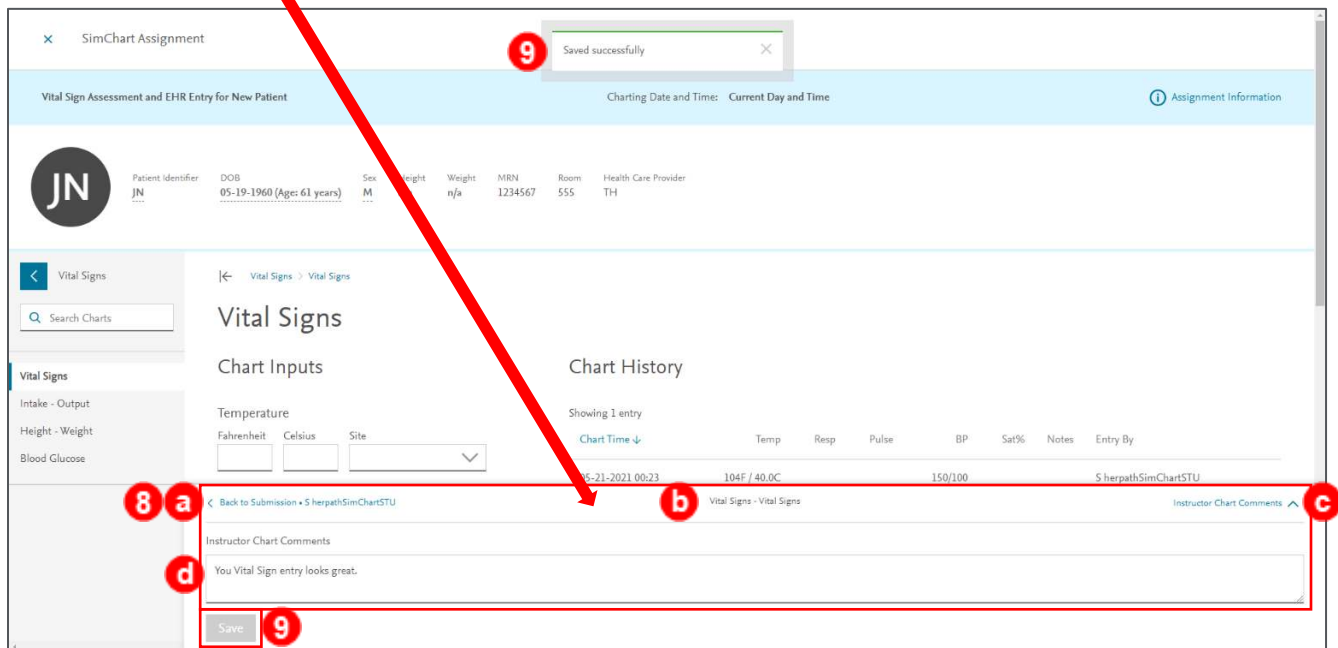
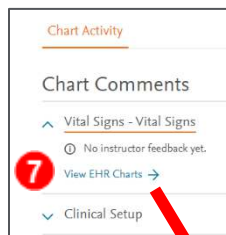
✓ Clinical Setup

Overall Comments

Field input text

Course-Based SimChart®: Viewing Student SimChart Empty Electronic Health Record (EHR) Performance and Giving Feedback in Sherpath®

7. Clicking on a chart will expand it. Click **View EHR Charts** in the expanded section to enter that chart.
8. Once in the chart view, in the bottom area you see the **Instructor Chart Comments** panel, which shows from left to right, the (a) **Back to Submission** link to return to the student's submission, the (b) **name** of the current chart, and the (c) **Instructor Chart Comments fly-up/fly-down arrow** at the right to expand/collapse the comment panel to see more of the chart. Below that is the (d) **Instructor Chart Comments** field to enter comments.
9. Make sure to click the **Save** button below the field to save any entered comments before navigating away from any particular chart. You will see a **confirmation** at the top center of the screen showing your comments were saved.



10. You can navigate directly to other charts using the navigation panel on the left of the screen, clicking a chart to drill down, or the blue back arrow to move up a level. You can also use the (a) **ChartFinder** (the **Search Charts** field) to search for other charts if desired, or click the (b) **Back to Submission** link in the top left of the comments panel, which we will do.

10

10

a

b

11. Back on the student's assignment page, you can continue looking at more (a) charts (if the student used multiple charts) until finished, or scrolling down there is a field to enter (b) **Overall Comments** at the bottom. Make sure to click the (c) **Save** button below the field to save any entered comments before navigating away from the tab. You will see a (d) **confirmation** at the top center of the screen showing your comments were saved.

SimChart Assignment

d

Any EHR chart that the student has completed is listed here. You can leave comments on either individual charts, or make overall comments. Please note that a student can view any feedback you provide as soon as you save.

Chart Activity

Chart Comments

11 a

Vital Signs - Vital Signs

You Vital Sign entry looks great.

View EHR Charts →

Clinical Setup

Great job entering the initial patient info.

View EHR Charts →

b

Overall Comments

You did great on this first assignment. Keep it going!

c


Save

1 of 3 Previous student Next student

12. **NOTE:** The student will be able to see your comments on their submission report as soon as you save them. It will show how many charts have comments under (a) **Instructor Feedback** at the top right, and the (b) **Overall Comments** (if any) at the top of the main area, with the (c) **Chart Comments** below that.


Vital Sign Assessment and EHR Entry for New Patient - Submission

[View EHR Charts →](#)



You Passed!

- Assignment was due 05-26-2021
- Your submission was on time



Instructor Feedback

- Submitted at 05-21-2021
- Comments on 2 Charts

12 a

Instructor Overall Comments

You did great on this first assignment. Keep it going!

b

Instructor Chart Comments

^ Vital Signs - Vital Signs

- You Vital Sign entry looks great.

[View EHR Charts →](#)

^ Clinical Setup

- Great job entering the initial patient info.

[View EHR Charts →](#)

c

(student's screen shown)

13. Continuing with your assignment performance screen, when you are finished with a student, you can continue to the next students either with the (a) **Next Student** button in the bottom right, or by selecting a student directly using the (b) **fly-down arrow** at the top left to the right of the student name, or you can close the current student performance screen by clicking the (c) **X close** icon in the top-left corner, which will return you to the Home screen.

SimChart Assignment

5 harpethSimChartSTU
5 harpethSimChartSTU (incomplete)
5 harpethSimChartSTU (incomplete)

Grade
Pass

Assignment Submitted
05-23-2021 12:07 am

Total Time Spent
59 min

Charts Completed
2 charts

Any EHR chart that the student has completed is listed here. You can leave comments on either individual charts, or make overall comments. Please note that a student can view any feedback you provide as soon as you save.

Chart Activity

Chart Comments

- Vital Signs - Vital Signs
- Clinical Setup

Overall Comments

You did great on this first assignment. Keep it going!

Save

1 of 3 Previous student Next student

You have completed looking at student EHR performance and are finished. *END OF GUIDE*